




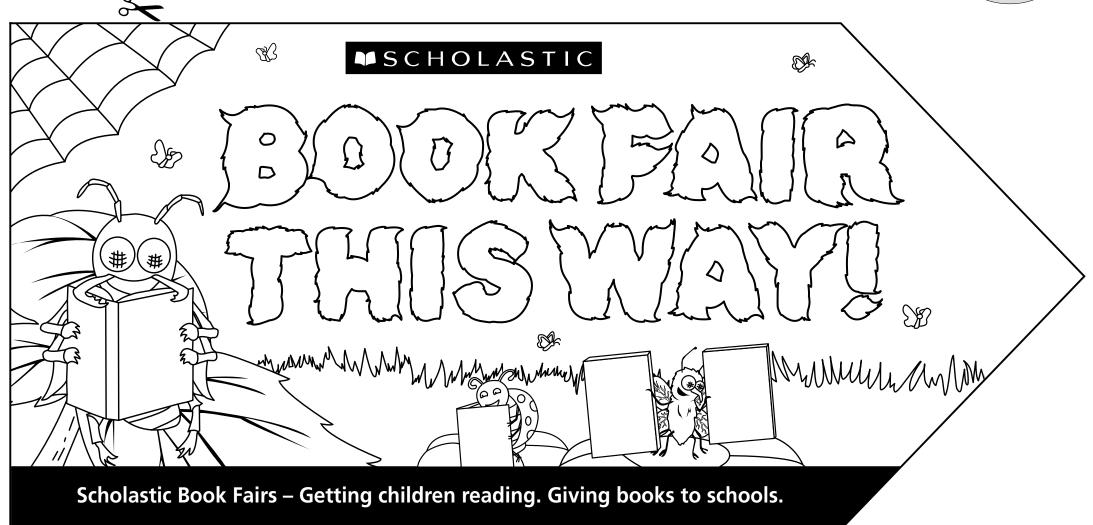
Design your own book cover!

If you have written a story, you'll need to illustrate a book cover for it. Don't forget that you'll need a book title and the author's name!




Dear Teacher, you could organise a 'Design a book cover' exhibition. Choose a place near your Book Fair and put your pupils' masterpieces on display. Parents will love to see them!





Can you colour in this arrow and cut it out? Put it on a wall to show visitors how to find your Book Fair!





Can you colour in this arrow and cut it out? Put it on a wall to show visitors how to find your Book Fair!



Scholastic Book Fairs – Getting children reading. Giving books to schools.

S

Can you draw a picture on this arrow and cut it out? Put it on a wall to show visitors how to find your Book Fair!





Scholastic Book Fairs – Getting children reading. Giving books to schools.

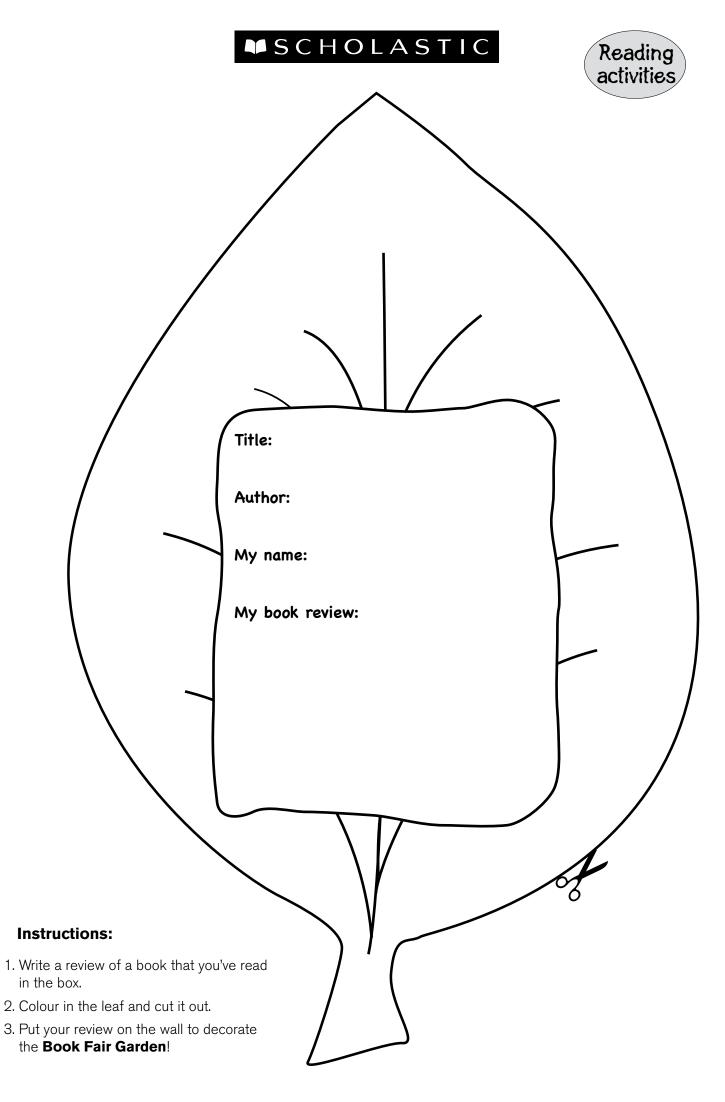
Can you draw a picture on this arrow and cut it out? Put it on a wall to show visitors how to find your Book Fair!



Instructions:

- 1. Write a review of a book that you've read in the box.
- 2. Colour in the wooden signpost and cut it out.
- 3. Put your review on the wall to decorate the **Book Fair Garden**!

0		2
0	Title:	
<u>}</u>	Author:	y 4
0	My name:	
0 0	My book review:	
0		
		_
0		
20		
		<u>``</u> ע
Σ	RAMMANN	Z
	NN////////////////////////////////////	1





Write a green-fingered garden tale!

Dig into your imagination and write a story about a garden, plants or nature. You could use the following keywords to help.

Keywords:									
prickly	colourful	seed	plant	leaves	insects	sun			
flower	water	grass	crawling	green	blossoming	explore			

Title

Beginning

Middle

Ending

The End